

### **Description**

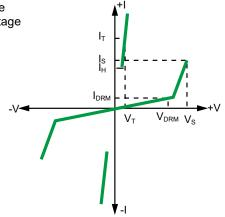
Prisemi POVxxxxSA (SMA) protects central office accesses and customer premise equipments against overvoltage on communication line. Such as CCD and DVR vedio line, modems, line cards, fax machines, and other CPE. The devices are used to enable equipment to meet various regulatory requirements including GR 1089, ITU K.20, K.21 and K.45, IEC 60950, UL 60950, and TIA-968 (formerly known as FCC Part 68).



#### **Feature**

Compared to surge suppression using other technologies, POVxxxxSA offer absolute surge protection regardless of the surge current available and the rate of applied voltage (dv/dt).

- Cannot be damaged by voltage
- Eliminate hysteresis and heat dissipation typically found with clamping devices
- Eliminate voltage overshoot caused by fast-rising transients
- > Are non-degenerative
- Will not fatigue
- Have low capacitance, making them ideal for high-speed transmission equipment



#### **Electrical Parameters**

D : 4	I <sub>BRM</sub> @V <sub>BRM</sub>		Vs@ls		V <sub>T</sub> @I <sub>T</sub>		l <sub>H</sub>	Co
Part Number	μA	V	V	mA	V	Α	mA	pF
Number	Max	Min	Max	Max	Max	Max	Min	Max
POV0080SA	5	6	25	800	4	2.2	20	30
POV0150SA	5	14	20	800	4	2.2	20	40
POV0220SA	5	18	30	800	4	2.2	20	60
POV0300SA	5	25	40	800	4	2.2	50	60
POV0640SA	5	58	77	800	4	2.2	100	60
POV0720SA	5	65	88	800	4	2.2	100	50
POV0900SA	5	75	98	800	4	2.2	100	50
POV1100SA	5	90	130	800	4	2.2	100	50
POV1300SA	5	120	160	800	4	2.2	100	45
POV1500SA	5	140	180	800	4	2.2	100	45
POV1800SA	5	170	220	800	4	2.2	100	35
POV2000SA	5	180	220	800	4	2.2	100	35
POV2300SA	5	190	260	800	4	2.2	100	35
POV2600SA	5	220	300	800	4	2.2	100	35
POV3100SA	5	275	350	800	4	2.2	100	35
POV3500SA	5	320	400	800	4	2.2	100	35

Notes: ALL measurements are made at an ambient temperature of 25°C.lpp applies to -40°C through +85°C temperature range. V\_DRM is measured at I\_DRM.

 $V_{\rm S}$  is measured at 100V/ $\mu \rm s$  .

Off-state capacitance is measured at 1MHz with a 2V bias .



## Surge Ratings

Series	I <sub>PP</sub> 2x10 µs Amps	I <sub>PP</sub> 8x20 µs Amps	I <sub>PP</sub> 10x160 µs Amps	I <sub>PP</sub> 10x560 μs Amps	I <sub>PP</sub> 10x1000 μs Amps	I <sub>ТSM</sub> 60 Hz Amps	di/dt Amps/µs
A	150	150	90	50	45	20	500

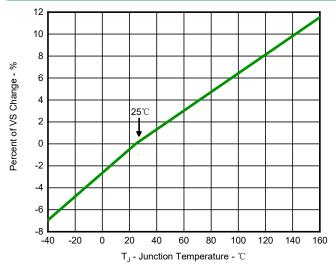
### **Thermal Considerations**

Package SMA	Symbol	Parameter	Value	Unit
	TJ	Operating Junction Temperature	- 40 to +150	°C
	Ts	Storage Temperature Range	- 65 to +150	°C
	R <sub>0</sub> JA	Thermal Resistance: Junction to Ambient	90	°C/W

2.0

1.8

### **Typical Characteristics**



1.6 Ratio of IH /IH(TC=25°C) 1.4 1.2 1.0 8.0 0.6 0.4 -40 -20 100 0 20 40 60 80  $T_{\rm C}$  - Case Temperature -  $^{\circ}{\rm C}$ 

Fig 1. Normalized VS Change vs. Junction Temperature

Fig 2. Normalized DC Holding Current versus Case Temperature

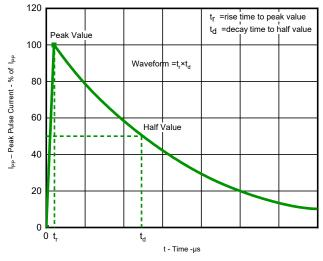
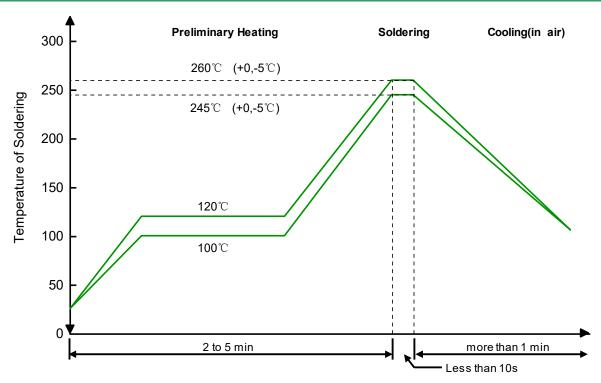


Fig  $3.t_r \times t_d$  Pulse Wave-form

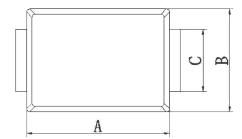


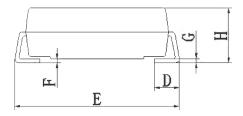
### **Solder Reflow Recommendation**




Remark: Pb free for 260°C; Pb for 245°C.

### **Product Dimension(SMA)**







Dim	Millim	neters	Inches		
Dilli	MIN	MAX	MIN	MAX	
Α	3.99	4.5	0.157	0.177	
В	2.5	2.9	0.098	0.114	
С	1.2	1.7	0.047	0.067	
D	0.76	1.52	0.030	0.060	
E	4.93	5.28	0.194	0.208	
F	0	0.203	0.000	0.008	
G	0.15	0.25	0.006	0.010	
Н	1.98	2.41	0.078	0.095	

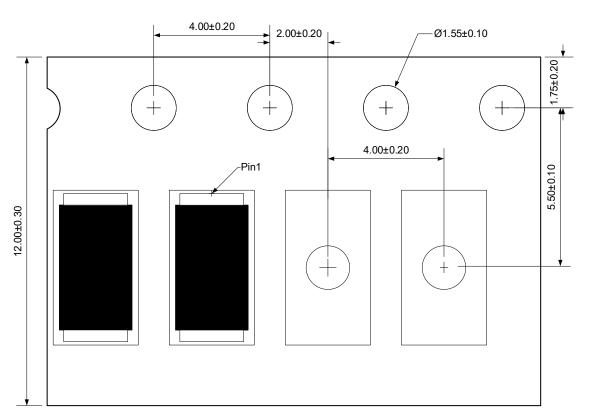


## **Ordering information**

Package	Reel	Shipping
SMA	13"	5000 / Tape & Reel

### Load with information





Unit:mm



#### **IMPORTANT NOTICE**

and Prisemi® are registered trademarks of Prisemi Electronics Co., Ltd (Prisemi) ,Prisemi reserves the right to make changes without further notice to any products herein. Prisemi makes no warranty, representation or quarantee regarding the suitability of its products for any particular purpose, nor does Prisemi assume any liability arising out of the application or use of any product or circuit, and specifically disclaims any and all liability, including without limitation special, consequential or incidental damages. "Typical" parameters which may be provided in Prisemi data sheets and/or specifications can and do vary in different applications and actual performance may vary over time. All operating parameters, including "Typicals" must be validated for each customer application by customer's technical experts. Prisemi does not convey any license under its patent rights nor the rights of others. The products listed in this document are designed to be used with ordinary electronic equipment or devices, Should you intend to use these products with equipment or devices which require an extremely high level of reliability and the malfunction of with would directly endanger human life (such as medical instruments, aerospace machinery, nuclear-reactor controllers, fuel controllers and other safety devices), please be sure to consult with our sales representative in advance.

Website: http://www.prisemi.com
For additional information, please contact your local Sales Representative.

©Copyright 2009, Prisemi Electronics

Prisemi is a registered trademark of Prisemi Electronics.

All rights are reserved.