

PS2ABF-PS2MBF

Surface Mount General Purpose Silicon Rectifiers

Feature

- For surface mounted applications
- Low profile package
- Glass Passivated Chip Junction
- Easy to pick and place
- Lead free in comply with EU RoHS 2011/65/EU directives



- Case: SMBF
- > Terminals: Solderable per MIL-STD-750, Method 2026
- > Approx. Weight: 57mg/0.002oz

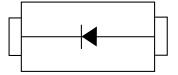
Absolute maximum rating@25°C

Ratings at 25°C ambient temperature unless otherwise specified. Single phase half-wave 60 Hz, resistive or inductive load, for capacitive load current derate by 20 %.

Parameter	Symbol	PS2 ABF	PS2 BBF	PS2 DBF	PS2 GBF	PS2J BF	PS2 KBF	PS2 MBF	Units
Maximum Repetitive Peak Reverse Voltage	V_{RRM}	50	100	200	400	600	800	1000	V
Maximum RMS voltage	V _{RMS}	35	70	140	280	420	560	700	V
Maximum DC Blocking Voltage	V _{DC}	50	100	200	400	600	800	1000	V
Maximum Average Forward Rectified Current at Ta = 65 °C	I _{F(AV)}	2					А		
Peak Forward Surge Current 8.3 ms Single Half Sine Wave Superimposed on Rated Load (JEDEC Method)	I _{FSM}	60					A		
Maximum Instantaneous Forward Voltage at 2A	V_{F}	1.1			V				
Maximum DC Reverse Current Ta = 25 °C at Rated DC Blocking Voltage Ta =125 °C	I _R 5 50				μA				
Typical Junction Capacitance ¹⁾	Cj				30				pF
Typical Thermal Resistance ²⁾	R _{θJA}				55				°C /W
Operating and Storage Temperature Range	T _j , T _{stg}			-	55 ~ +15	50			°C

Notes:

- 1. Measured at 1 MHz and applied reverse voltage of 4 V D.C
- 2. P.C.B. mounted with 0.5 X 0.5" (12.7 X 12.7 mm) copper pad areas.



Surface Mount General Purpose Silicon Rectifiers

PS2ABF-PS2MBF

Typical Characteristics

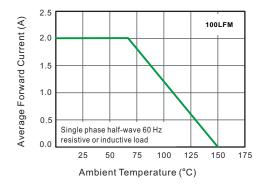


Fig.1 Forward Current Derating Curve

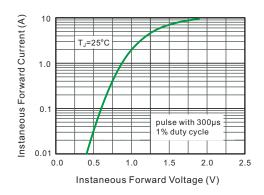


Fig.3 Typical Instaneous Forward Characteristics

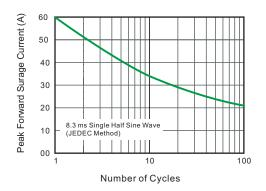


Fig.6 Maximum Non-Repetitive Peak Forward Surage Current

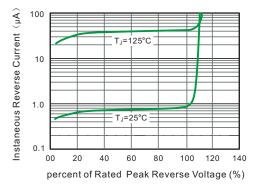


Fig.2 Typical Reverse Characteristics

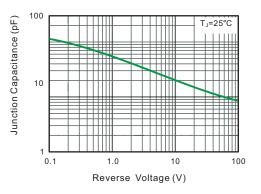
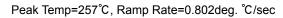


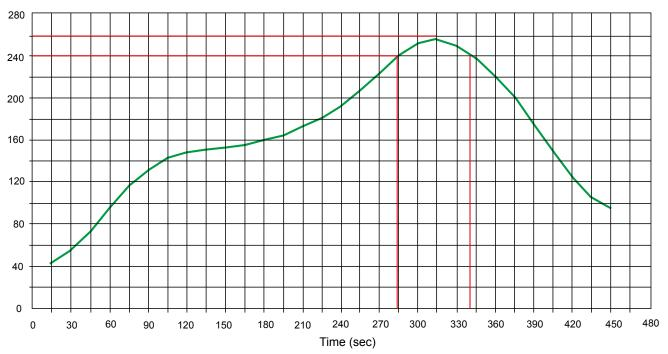
Fig.4 Typical Junction Capacitance

Surface Mount General Purpose Silicon Rectifiers

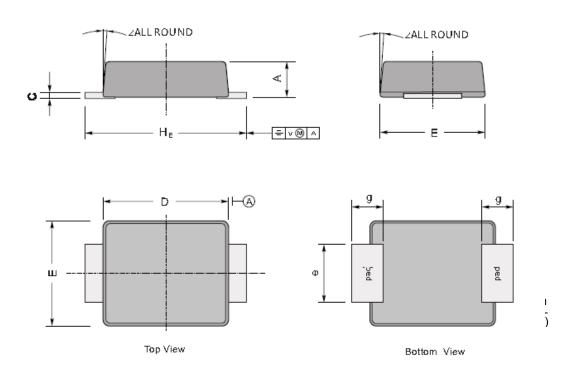
PS2ABF-PS2MBF

Solder Reflow Recommendation





Product dimension (SMBF)



Surface Mount General Purpose Silicon Rectifiers

PS2ABF-PS2MBF

UNIT		А	С	D	E	Hε	е	g	2
mm	max	1.3	0.26	4.4	3.7	5.5	2.2	1.0	9°
mm	min	1.1	0.18	4.2	3.5	5.1	1.9	1.0	
mil	max	51	10	173	146	216	86	40	
	min	43	7	165	138	200	75	40	

Ordering information

Device	Package	Shipping
PS2ABF-PS2MBF	SMBF (Pb-Free)	5000/ Tape & Reel

IMPORTANT NOTICE

Q and **Prisemi** are registered trademarks of **Prisemi Electronics Co., Ltd** (Prisemi), Prisemi reserves the right to make changes without further notice to any products herein. Prisemi makes no warranty, representation or guarantee regarding the suitability of its products for any particular purpose, nor does Prisemi assume any liability arising out of the application or use of any product or circuit, and specifically disclaims any and all liability, including without limitation special, consequential or incidental damages. "Typical" parameters which may be provided in Prisemi data sheets and/or specifications can and do vary in different applications and actual performance may vary over time. All operating parameters, including "Typicals" must be validated for each customer application by customer's technical experts. Prisemi does not convey any license under its patent rights nor the rights of others. The products listed in this document are designed to be used with ordinary electronic equipment or devices, Should you intend to use these products with equipment or devices which require an extremely high level of reliability and the malfunction of with would directly endanger human life (such as medical instruments, aerospace machinery, nuclear-reactor controllers, fuel controllers and other safety devices), please be sure to consult with our sales representative in advance.

Website: http://www.prisemi.com For additional information, please contact your local Sales Representative. ©Copyright 2009, Prisemi Electronics Prisemi[®] is a registered trademark of Prisemi Electronics. All rights are reserved.