

### **PUS1AF-PUS1MF**

# Silicon Rectifiers

### **Feature**

- > For surface mounted applications
- Low profile package
- Glass Passivated Chip Juntion
- Easy to pick and place
- High efficiency
- ➤ Lead free in comply with EU RoHS 2011/65/EU directives



#### **Mechanical Characteristics**

Case: SMAF

> Terminals: Solderable per MIL-STD-750, Method 2026

Approx. Weight: 27mg 0.00086oz

## Absolute maximum rating@25℃

Parameter	Symbol	PUS1 AF	PUS1 BF	PUS1 DF	PUS1 GF	PUS1 JF	PUS1 KF	PUS1 MF	Units
Maximum Repetitive Peak Reverse Voltage	VRRM	50	100	200	400	600	800	1000	V
Maximum RMS voltage	V <sub>RMS</sub>	35	70	140	280	420	560	700	V
Maximum DC Blocking Voltage	V <sub>DC</sub>	50	100	200	400	600	800	1000	٧
Maximum Average Forward Rectified  Current  at Ta = 65 °C	l <sub>F(AV)</sub>				1				А
Peak Forward Surge Current 8.3 ms Single Half Sine Wave Superimposed on Rated Load (JEDEC Method)	lfsm				30				Α
Maximum Instantaneous Forward Voltage at 1A	VF	1.0 1.4		1.4	1.7		V		
Maximum DC Reverse Current Ta=25 °C at Rated DC Blocking Voltage Ta=125 °C	I <sub>R</sub>				5 100				μΑ
Maximum Reverse Recovery Time <sup>1</sup>	t <sub>rr</sub>	50 75				nS			
Typical Thermal Resistance <sup>2)</sup>	$R_{\theta JA}$	180					°C /W		
Operating and Storage Temperature Range	Tj, Tstg	-55 ~ <b>+</b> 150					°C		

Silicon Rectifiers PUS1AF-PUS1MF

### **Typical Characteristics**

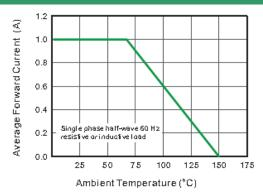


Fig.1 Forward Current Derating Curve

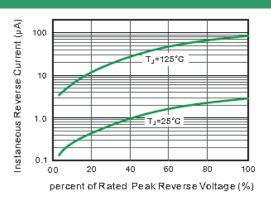


Fig.2 Typical Reverse Characteristics

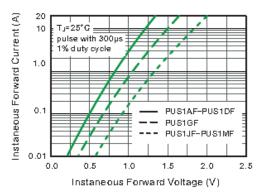


Fig.3 Typical Instaneous Forward Characteristics

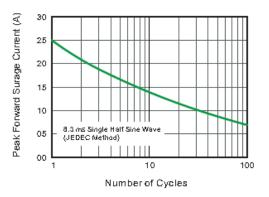
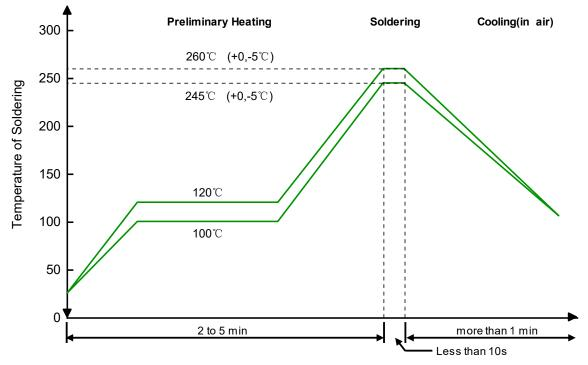


Fig.4 Maximum Non-Repetitive Peak Forward Surage Current

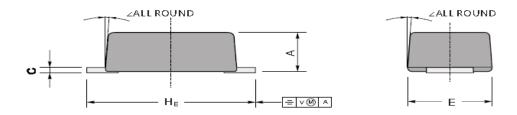
#### **Solder Reflow Recommendation**

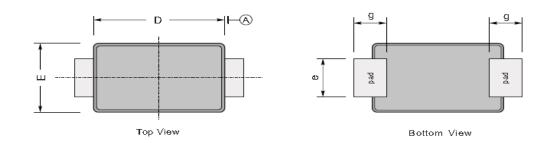


Remark: Pb free for 260°C; Pb for 245°C.

Silicon Rectifiers PUS1AF-PUS1MF

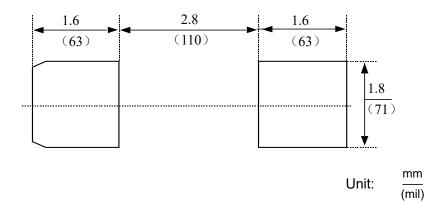
## **Product dimension (SMAF)**





UNIT		Α	O	D	ш	е	g	HE	4
mm	max	1.2	0.23	3.7	2.7	1.6	1.3	4.9	
mm	min	0.9	0.18	3.3	2.4	1.3	1.0	4.4	7°
mil	max	47	9.1	146	106	63	51	193	·
"""	min	35	7.1	130	94	51	39	173	

## The recommended mounting pad size



## Ordering information

Device	Package	Shipping			
PUS1AF-PUS1MF	SMAF	3000/ Tape & Reel			

Silicon Rectifiers PUS1AF-PUS1MF

#### IMPORTANT NOTICE

and Prisemi are registered trademarks of Prisemi Electronics Co., Ltd (Prisemi), Prisemi reserves the right to make changes without further notice to any products herein. Prisemi makes no warranty, representation or guarantee regarding the suitability of its products for any particular purpose, nor does Prisemi assume any liability arising out of the application or use of any product or circuit, and specifically disclaims any and all liability, including without limitation special, consequential or incidental damages. "Typical" parameters which may be provided in Prisemi data sheets and/or specifications can and do vary in different applications and actual performance may vary over time. All operating parameters, including "Typicals" must be validated for each customer application by customer's technical experts. Prisemi does not convey any license under its patent rights nor the rights of others. The products listed in this document are designed to be used with ordinary electronic equipment or devices, Should you intend to use these products with equipment or devices which require an extremely high level of reliability and the malfunction of with would directly endanger human life (such as medical instruments, aerospace machinery, nuclear-reactor controllers, fuel controllers and other safety devices), please be sure to consult with our sales representative in advance.

Website: http://www.prisemi.com
For additional information, please contact your local Sales Representative.

©Copyright 2009, Prisemi Electronics

Prisemi is a registered trademark of Prisemi Electronics.

All rights are reserved.